



ENDO Spring Balancers are a valuable addition to your assembly shop, body shop and many other industries. They support heavy tools with cable tension equal to the weight of the suspended tools, which makes them seem virtually "weightless". The assembler has the flexibility to reposition the tool, while experiencing comfortable operation and less fatigue.

Advantages

- Help the assembler with repetitive tasks such as installing fasteners: screws, nuts, bolts, etc. Hold fixtures, tools, welding guns, and similar equipment.
- Improves efficiency and diminishes worker fatigue.
- Stabilizes tool positioning and contributes to work accuracy.
- Contributes to a safer working environment Keeps fixtures, tools, and welding guns off of the floor and clean.
- Eliminates the need to separately power the balancer.











Secondary Support Hanger



Cartridge Spring



Gauge



Wire Rope Replacement

LIGHT CAPACITY



STANDARD





Model	Capacity (kg)	Stroke (m)	Mass (kg)
EW-3	1.0 - 3.0	1.3	1.4
EW-5	2.5 - 5.0	1.3	1.5
EWS-3	1.5 - 3.0	1.3	1.9
EWS-5	3.0 - 5.0	1.3	2.1
EWS-7	5.0 - 7.0	1.3	2.1
EWF-9	4.5 - 9.0	1.3	3.5
EWF-15	9.0 - 15.0	1.3	3.8
EWF-22	15.0 - 22.0	1.5	7.3
EWF-30	22.0 - 30.0	1.5	7.7
EWF-40	30.0 - 40.0	1.5	9.7
EWF-50	40.0 - 50.0	1.5	10.1
EWF-60	50.0 - 60.0	1.5	11.1
EWF-70	60.0 - 70.0	1.5	11.4
EWF-90	70.0 - 90.0	2.0	21.9
EWF-105	85.0 - 105.0	2.0	24.0
EWF-120	100.0 - 120.0	2.0	27.5
EWF-160	120.0 - 160.0	1.8	28.3
ETP-14	120.0 - 140.0	1.2	24.1
ETP-15	140.0 - 170.0	1.2	28.7
ETP-16	170.0 - 200.0	1.2	29.7

Model	Capacity (kg)	Stroke (m)	Mass (kg)
EK-00	0.5 - 1.5	0.5	0.2
EK-0	0.5 - 1.5	1.0	0.5
ERP-06E	0.3 - 0.6	1.5	0.4
ERP-1E	0.5 - 1.0	1.5	0.4
ERP-2E	1.0 - 2.0	1.5	0.4
Model	Capacity (kg)	Stroke (m)	Mass (kg)
ELF-3	1.5 - 3.0	2.5	4.6
ELF-5	3.0 - 5.0	2.5	4.8
ELF-9	5.0 - 9.0	2.5	5.4
ELF-15	9.0 - 15.0	2.5	10.0
ELF-22	15.0 - 22.0	2.5	10.2
ELF-30	22.0 - 30.0	2.5	11.0
ELF-40	30.0 - 40.0	2.5	14.5
ELF-50	40.0 - 50.0	2.5	14.9
ELF-60	50.0 - 60.0	2.5	17.1
ELF-70	60.0 - 70.0	2.5	18.0

LARGE CAPACITY



TOOL HOSE BALANCER



SPRING BALANCER WITH SNAP BACK PREVENTION



CLEAN ROOM BALANCER







BRAKING BALANCER



SQUARE BALANCER



Model	Capacity (kg)	Stroke (m)	Air Inlet (ϕ mm)	Mass (kg)	
THB-15	0.5 - 1.5	1.3	8.5	1.9	
THB-25	1.5 - 2.5	1.3	8.5	2.0	
THB-35	2.5 - 3.5	1.3	8.5	2.1	
THB-50	3.5 - 5.0	1.3	8.5	2.1	
THB-65	5.0 - 6.5	1.3	8.5	2.2	
Model	Max. Tension (N)	Stroke (m)	Air Inlet (φ mm)	Mass (kg)	

Model	Max. Tension (IN)	Stroke (III)	Air iniet (φ mm)	iviass (kg)	
ATR-5	49	2.0	10.0	3.8	
ATR-5-1	49	2.0	10.0	4.2	
Model	Max. Initial	Active Cable	Effective	Mass (kg)	With
Wodo	Tension (N)	Travel (m)	Spring Turns	maco (ng)	Ratchet
ER-3A	18	3	(Approx) 16	1.4	V
ER-3B	18	3	(Approx) 16	1.3	
ER-5A	25	3	(Approx) 13	1.5	\checkmark
ER-5B	25	3	(Approx) 13	1.4	
ER-10A	49	4	(Approx) 13	4.5	\checkmark
ER-10B	49	4	(Approx) 13	3.8	

Model	Capacity (kg)	Stroke (m)	Mass (kg)
EWA-15	9.0 - 15.0	1.5	4.7
EWA-22	15.0 - 22.0	1.5	8.9
EWA-30	22.0 - 30.0	1.5	9.3
EWA-40	30.0 - 40.0	1.5	11.9
EWA-50	40.0 - 50.0	1.5	12.3
EWA-60	50.0 - 60.0	1.5	13.3
EWA-70	60.0 - 70.0	1.5	13.6
Model	Capacity (kg)	Stroke (m)	Mass (kg)
EWF-3B	1.5 - 3.0	1.3	4.7
EWF-5B	3.0 - 5.0	1.3	8.9
EWF-7B	5.0 - 7.0	1.3	9.3
Model	Capacity (kg)	Stroke (m)	Mass (kg)
EWF-3C	1.5 - 3.0	1.3	1.7
EWF-5C	3.0 - 5.0	1.3	1.9
EWF-7C	5.0 - 7.0	1.3	1.9
Model	Capacity (kg)	Stroke (m)	Mass (kg)
SBC-15-C	0.5 - 1.5	1.0	1.2


TORQUE REEL



BALANCER FOR ENGINE ASSEMBLY



COUNTER REACTION BALANCER



Model	Capacity (kg)	Stroke (m)	Mass (kg)	
EBS-155150	0.5 - 1.5	1.0	1.3	
BS3W	1.5 - 3.0	1.3	2.2	
BS5W	3.0 - 5.0	1.3	2.4	
BS7W	5.0 - 7.0	1.3	2.4	
BS3N	1.5 - 3.0	1.3	2.2	
BS5N	3.0 - 5.0	1.3	2.4	
BS7N	5.0 - 7.0	1.3	2.4	
SBS3W	1.5 - 3.0	0.5	8.0	
SBS5W	3.0 - 5.0	0.5	8.0	
SBS3N	1.5 - 3.0	0.5	8.0	
SBS5N	3.0 - 5.0	0.5	8.0	
Model M	fax. Tension (N)	Stroke (m)	Mass (kg)	
RS3W	29.4	3.0	2.0	
RS5W	49.0	3.0	2.1	
RS3N	29.4	3.0	2.0	
RS5N	49.0	3.0	2.1	
Model	Canacity (kg)	Ctualca (m)	Max.	Mass
Model	Capacity (kg)	Stroke (m)	Torque (Nm)	(kg)
HK04310	0.5 - 3.0	1.0	40	3.8
HK04305	0.5 - 3.0	0.5	40	3.5

1.0

0.5

150

150

6.2

5.3

HK15510

2.5 - 5.0

HK15505 2.5 - 5.0

AIR BALANCER



ENDO Air Balancers provide very precise weight lifting capabilities, with more accurate positioning than can be achieved with an air hoist. ENDO Air Balancers are used for assembly lines where precision load positioning is required.

Speed Adjustment : Speed control valve equipped on the pendant control (MS). **Floating Condition** : Approx 30cm floating condition for precise position setting

(MS, MS-A, MS-AG, MS-ATC).

Down Stop : Added safety measure, a suspended load will not fall even if the air

supply is cut off or when hoses are broken (except MS).

Energy Saving : Air consumption of air balancer is only 1/7 of that of air hoist

(comparing our exiting model).

Cleanness : No lubrication is required and produces no oil mist.

Inertia Prevention Unit: Eliminates bouncing of a suspended load (EHB-85D MSD).

Patent No. (JP)2008-284586



Body	Capacity (kg)	Stroke (m)	Wire Rope/Chain Size (mm	n) Air Inlet	Mass (kg)
EHB-50	55	1.9	4.76	Rc 3/8	28
EHB-85	90	1.9	4.76	Rc 3/8	29
EHB-85C	90	1.9	4.00	Rc 3/8	30
EHB-85D MSD	90	1.9	4.76	Rc 3/8	40
EHB-130	140	1.9	4.76	Rc 3/8	36
EHB-130C	140	1.9	4.00	Rc 3/8	37
EHB-270	270	1.9	4.76	Rc 3/8	43
Control Module	Function				
MS	Hoisting				
MS-A	Hoisting with Do	wn Stop			
MS-AG	Hoisting with Do	wn Stop by Grip I	Handle		
MS-ATC	Hoisting by Grip	Handle			
BC2	Dual Balance			■ ABC, BC1, BC2 are	e not available
BC1	Single Balance with EHB-270.				
ABC-5P-B	Automatic Balar	Automatic Balancing ■ The air in			r BC1 Control
ABC-5G-B	Automatic Balancing by Grip Handle Module is Rc 1/4.				
MSD	Hoisting with Ine	ertia Prevention U	nit		

■ Capacity mention above are with air pressure 7 BAR.

■ EHB Air Balancer can be used with Air Pressure 4-7 BAR (3-5 BAR for ABC Control Module).



EHB-85 ABC-5G-B





ENDO Air Hoists can provide a better solution than electric hoists:

Easy Handling : Due to the small, compact but powerful hoist bodies **Improved Working Efficiency** : The "run-time" and "number of starts" are unlimited.

inclency . The fun-time and number of starts are unlimited.

Especially with repeat lift jobs due to ENDO's high speed

operation and lack of over-heating issues.

Able to do Precise Work : ENDO air hoists use non-step (continuously variable)

speed controls that eliminate rough stops and starts.

Easy Installation : The air hoist works immediately upon connecting the air

hose. Always make sure that you have F.R.L. Unit before

you connect the air hoist.

Hazardous Duty : Ideal for use in hazardous environments, such as chemical

plants.

Overload Protection : ENDO provides built-in overload protector for capacity

above 250kg.

Spark Proof Model : Spark Proof Models are available upon request.

ATEX Classification : **€ II2G/DIIBT5**

(EHW, AT, EHL-025TS/05TS/1TW/1TS/2TW)

⟨ II2G/DIIBT4 (EHL-3TS/6TW)



WIRE ROPE HOIST

EHW

MTH-1T-5

MTH-2T-5

MTH-6.3T



CHAIN HOIST



CHAIN HOIST



AIR MOTOR TROLLEY



		1:6: 0 1		01 : /		
Model	Capacity	Lifting Speed (m/min)	Stroke (m)	Chain / Wire Rope (mm)	Air Intel	Mass (kg)
EHW-60R	60kg	26.0	1.9	4.76	Rc 3/8	9.5
EHW-120R	120kg	16.0	1.9	4.76	Rc 3/8	9.7
AT-60K	60kg	23.5	3.0	4.0 x 1	Rc 3/8	12.3
AT-125K	125kg	14.5	3.0	4.0 x 1	Rc 3/8	12.5
ATC-60K	60kg	20.0	2.0	4.0 x 1	Rc 3/8	14.3
ATC-125K	125kg	12.0	2.0	4.0 x 1	Rc 3/8	14.5
EHL-025TS PCS-1	250kg	18.0	3.0	6.3 x 1	Rp 1/2	21.0
EHL-05TS PCS-1	500kg	10.5	3.0	6.3 x 1	Rp 1/2	21.0
EHL-1TW PCS-1	1 t	5.2	3.0	6.3 x 2	Rp 1/2	26.5
EHL-1TS PCS-2	1 t	6.0	3.0	7.1 x 1	Rp 1/2	36.7
EHL-2TW PCS-2	2 t	3.0	3.0	7.1 x 2	Rp 1/2	44.7
EHL-3TS PCS-2	3 t	3.0	3.0	12.5 x 1	Rp 3/4	77.7
EHL-6TW PCS-2	6 t	1.5	3.0	12.5 x 2	Rp 3/4	98.7
Air Motor Trolley	Capacity	Travel Speed (m/min)	Beam Width (mm)	Min. Curve Radius (mm)	Air Intel	Mass (kg)

75 / 100 / 125

125 / 150

150 / 175 / 190

28.0

18.0

3,500 / 800

1,000

2,500

Rc 1/2

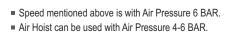
Rc 1/2

Rc 3/4

35.0

63.0

127.0



1 t

2 t

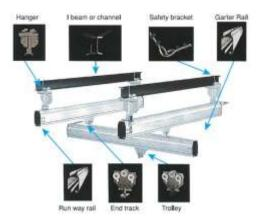
6.3 t

■ The lifting speed is measured with related load.





ALUMINIUM | STEEL RAIL SYSTEM



Power Free rail system is totally different from the conventional electric hoist in operation mechanism. It can be moved left and right with power freely. Endo Rail System is a proven system and efficient solution for variety of overhead material handling requirement for auto and engineering industry. Endo Rail System is used for handling and assembling of heavy material in three dimensional work space without difficulty. The operator does not feel fatigue in handling heavy material which results in enhancement of production to great extent. The system is composed of units so that system layout can be made without restriction. The unit parts can be reutilized when the line was modified.





	Code	Part Name	Length (m)	Approx Weight (kg)	Allowable Load (kg)
	UTA-I-01-01000	Aluminum Track	1	5.66	500
	UTA-I-01-02000	Aluminum Track	2	11.32	130
LITA	UTA-I-01-03000	Aluminum Track	3	16.98	120
UTA - I	UTA-I-01-04000	Aluminum Track	4	22.64	110
	UTA-I-01-05000	Aluminum Track	5	28.30	107
	UTA-I-01-06000	Aluminum Track	6	33.96	105
	UTA-II-01-01000	Aluminum Track	1	11.80	2,600
	UTA-II-01-02000	Aluminum Track	2	23.60	2,300
	UTA-II-01-03000	Aluminum Track	3	35.40	1,000
UTA - II	UTA-II-01-04000	Aluminum Track	4	47.20	590
	UTA-II-01-05000	Aluminum Track	5	59.00	380
	UTA-II-01-06000	Aluminum Track	6	70.80	220

JIB CRANES | INDUSTRIAL MANIPULATORS

Jib Cranes

Endo Jib crane is used in conjunction with a cable balancer or chain hoist to provide an inexpensive method of material handling. It is beneficial when the rigidity of a manipulator is not needed or when limited vertical travel is required.

Manipulators

Pneumatic Manipulators, can be used to effortlessly lift, move, turn and position any off-set load up to 200 kgs. They are reliable, robust and versatile in their operation and are available to suit every requirement. Once the machine is calibrated the operator may simply use manual movement to effortlessly guide product.





ENDO Cable Reel has been using in various industrial markets in the world. The experience and know-how obtained from Spring Balancer enable ENDO Cable Reel to achieve long life cycle of a product and ideal for harsh environmental application or equipment requires high frequency of operation.

Cable Reel is designed and manufactured as per customer's requirement.

SPRING TYPE









MOTOR TYPE









Torque Motor

Contorq Motor

Inverter-driven Motor

Servomotor

HOSE REELS

For clean and safety working place.

- Spring-rewind mechanism.
- Latching system.
- Max. 20m hose max. 15mm ID.
- Plastic casing & Steel Casing.
- Swiveling or fixed wall-bracket.
- Mountable in every position.
- Medium: Water, Air, Greese, Foods, Gas, oil, grease & Pesticides.








ELECTRIC CHAIN HOISTS & MANUAL HOISTS

Electric Hoist:

- Rated Capacity: Single Speed 250 Kg To 20 t Dual Speed 250 kg To 5 t
- Voltage: 415 V/ 230 V- 50/60 HZ
- Suspension varieties: Motorised trolley, Geared or plain trolley.
- Smooth operation.
- High quality & advance safety mechanism.
- Easier maintenance.

Manual Chain Hoist:

- H-50A Series
- Rated Load: 500 Kg To 50 t
- Compact, light, and easy to use and operate



CRUSHER

SMALL BIAXIAL



LARGE BIAXIAL



UNIAXIAL



SELF LOCK

SAVE FROM FALLING

Save your life from falling. Work at high places is always risky. Self Lock enables safe and flexible work in high places. It helps your high performance at public works, construction sites, shipbuilding, bridge site and electrical works etc.

FOR HUMAN

Model	Capacity (kg)	Rope Length (m)	Standard Accessory
SL-7H	30 - 120	7	
SL-10H	30 - 100	10	
SL-17H	30 - 120	17	Shakle Sling
SL-25L	30 - 100	25	Rope
SL-30H	30 - 120	30	
SL-35H	30 - 120	35	
SLH-20	30 - 120	20	
SLM-12	30 - 120	12	Karabiner
SLM-15	30 - 120	15	







FOR OBJECT-USE

Model	Capacity (kg)	Rope Length (m)
SLG-100A	100	12.0
SLG-250-6	250	6.0
SLG-250-12	250	12.0
SLG-500	500	18.5

SLIP RING

Supply power and signal to rotate equipment.

Transit power and signal to equipment with rotation such as filling machine, auto-packing machine, game machine etc. The compact design enables easy handling and longer life.

SRP-CN4-F



SRP-3003



SRP-DN5



SRP-CL4H



SRP-CL4



SRP-10003



SRP-ML3



SRP-13575



SR series



SR series

